

Banc Ceannais na hÉireann Central Bank of Ireland

Eurosystem



# Solvency II reporting workshop 12 November 2018



## Agenda

Time	Торіс	Speaker
08:30	Welcome and introduction	Allan Kearns – Head of analytics
08:40	Key findings from year-end 2017	Eoin Haugh – Quantitative analytics manager
09:10	Reinsurance templates – key issues	Maribel Cardelle – Senior data analyst
09:35	Thematic reporting onsite	Susan Forristal – Onsite inspections
10:00	Coffee	
10:30	Life technical provisions – key reporting issues	John Daniels – Actuarial analytics
10:50	Narrative reporting feedback	John Fitzgerald – Head of domestic non-life
11:10	Reporting: Overview & Future Changes	Susan Coyle – Insurance policy
11:30	Questions and answers	
12:00	End of workshop	



Banc Ceannais na hÉireann Central Bank of Ireland

## Disclaimer

- The information in these slides were presented by Central Bank staff to representatives from all prudentially regulated insurance undertakings, with the narrative provided supplementing and explaining the contents of the slides.
- As such, where the slides in isolation are unclear, we encourage you to consult with colleagues who may have attended the workshop to understand the context in which these were presented.





Banc Ceannais na hÉireann Central Bank of Ireland

Eurosystem



## **Welcome and introduction**

Allan Kearns – Head of insurance analytics





Banc Ceannais na hÉireann Central Bank of Ireland

Eurosystem



## **Key findings from year-end 2017**

Eoin Haugh – Quantitative analytics manager



## Agenda

Time	Торіс	Speaker
08:30	Welcome and introduction	Allan Kearns – Head of analytics
08:40	Key findings from year-end 2017	Eoin Haugh – Quantitative analytics manager
09:10	Reinsurance templates – key issues	Maribel Cardelle – Senior data analyst
09:35	Thematic reporting onsite	Susan Forristal – Onsite inspections
10:00	Coffee	
10:30	Life technical provisions – key reporting issues	John Daniels – Actuarial analytics
10:50	Narrative reporting feedback	John Fitzgerald – Head of domestic non-life
11:10	Reporting: Overview & Future Changes	Susan Coyle – Insurance policy
11:30	Questions and answers	
12:00	End of workshop	



Banc Ceannais na hÉireann Central Bank of Ireland







## Data quality

# *"Data cards are guilty until proven innocent"* Brian Kurtz

## Once is a mistake, twice is a choice



Banc Ceannais na hÉireann Central Bank of Ireland

#### Supervisory convergence



#### SUPERVISORY CONVERGENCE PLAN 2018-2019

How the European Insurance and Occupational Pensions Authority is building supervisory convergence



Banc Ceannais na hÉireann Central Bank of Ireland

- 1) Building common benchmarks for supervisory practices
- 2) Review of practices
- 3) EIOPA's own independent assessment
- "Supervisory convergence does not mean a full harmonisation of the supervisory framework. NCAs may need to tailor the approach by considering the national specificities of their markets"

#### Solvency capital requirement

- Templates continue to be a source of concern, mainly due to internal consistency issues. Examples include
  - Failure to reconcile component of the solvency capital requirement reported to the sum of the individual constituents less diversification
  - Failure to reconcile the change in the net value of assets versus liabilities because of shock to the relevant solvency capital requirement constituents
- Undertakings should ensure the all required figures are included (no inadvertently blank cells), both gross and net figures are reported and details underlying the final calculation of the solvency capital requirement are reflected in all SCR templates.



## Solvency capital requirement – (partial) internal models

#### S.25.03.01

Solvency Capital Requirement — for undertakings on Full Internal Models

Unique number of component	Compo- nents description	Calculation of the Solvency Capital Requirement	Consideration of the future management actions regarding technical provisions and/ or deferred taxes
C0010	C0020	C0030	C0060

The ITS requires that "the numbers of the components shall be kept consistent over time"; we are not observing this in all cases.

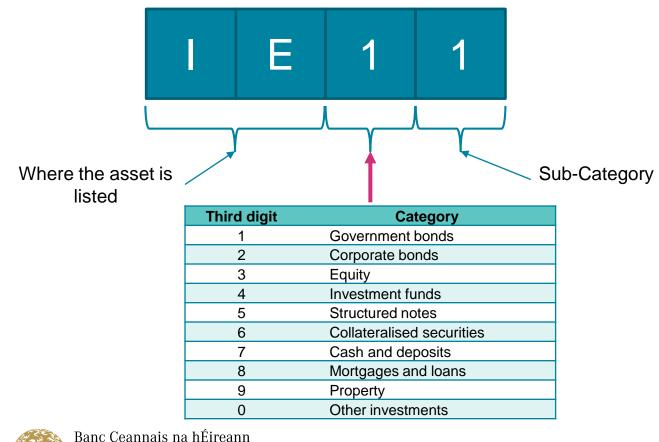


## Variation Analysis

- Reported for first time at year-end 2017
- Significant issues for first year queries raised with c. 40% of undertakings
  - Sign conventions
  - Incorrect asset classifications (unit-linked instead of non-linked)
  - Inconsistent values reported on different tables
  - Blanks included where non-zero amounts should have been noted
- Undertakings should refer to the EIOPA Explanatory notes on Variation Analysis templates



## Complementary Identification Code (CIC)

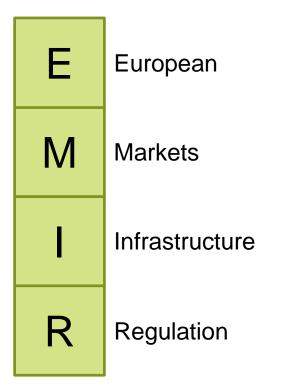


Eurosystem

Central Bank of Ireland

- Observation: the same asset receiving different classification (3<sup>rd</sup> digit) by different undertakings
   Analysis: identifying the minority position based on the European database
- Action: requesting those in minority position to recheck and explain classification

## **Derivative reporting**





Banc Ceannais na hÉireann Central Bank of Ireland <sup>Eurosystem</sup>

- EMIR requires reporting of derivative transactions to trade repositories
- We expect the derivative information reported in the Solvency II returns to be consistent with that reported under EMIR
- Where misalignment continues, undertakings can expect to be requested to explain these differences

## **Own Risk and Solvency Assessment**

- Undertakings must submit the ORSA on an annual basis
  - ■High/Medium-High copy of the ORSA report
  - Low/Medium-Low populated ORSA template
- ORSA returns are not scheduled in the same way as other returns (due to discretion over timing)
- ORSA is a self-service return; ONR users within your undertaking are responsible for the scheduling



## Life technical provisions - classification

Life and Health SLT Technical Provisions

		Index-	linked and unit-linked ins	urance
			Contracts without	Contracts with options or
			options and guarantees	guarantees
		C0030	C0040	C0050
Technical provisions calculated as a whole	R0010			
			$\sim$	$\sim$ $\sim$
Total Recoverables from reinsurance/SPV and Finite Re after the adjustment for			$\sim$	$\sim$
expected losses due to counterparty default associated to TP calculated as a whole	R0020		$\sim$	
Technical provisions calculated as a sum of BE and RM		$\sim$		
Best Estimate				
Gross Best Estimate	R0030			
Total Recoverables from reinsurance/SPV and Finite Re after the adjustment				
for expected losses due to counterparty default	R0080			
Best estimate minus recoverables from reinsurance/SPV and Finite Re - total	R0090	$\sim$		
Risk Margin	R0100		$\sim$	
Amount of the transitional on Technical Provisions		$\sim$		
Technical Provisions calculated as a whole	R0110			
Best estimate	R0120			
Risk margin	R0130			
Technical provisions - total	R0200			

Unit-Linked contract with a surrender value option: If the surrender value is defined as the value of the ... it should be reported under the column without any options and guarantees. (EIOPA Q&A #247)





Banc Ceannais na hÉireann Central Bank of Ireland

Eurosystem



## Reinsurance templates – key findings

Maribel Cardelle – Senior data analyst



## S.30 Templates

Content of the templates

- S.30.01 and S.30.02 are filled with information on facultative covers valid in the next reporting year for the 10 most important risks (reinsurance exposure) for each line of business
- S.30.03 and S.30.04 are filled with information on reinsurance treaties valid in the next reporting year

#### Relevance

- Central Bank of Ireland Insurance Supervision teams to determine;
  - Reinsurance coverage
  - Counterparties



## Key points

Timelines:

- "… facultative covers that have not yet expired at the start of the next reporting year whose period of validity includes or overlaps the next reporting year and are known when filling the template…"
- "... a reinsurance treaty whose period of validity includes or overlaps the next reporting year and are known when filling the template..."
- Therefore the Validity period (expiry date) should not be prior to the beginning of the following year, or blank (An exception is the case of life run-off treaties EIOPA Q&A 778)
- Currency
  - S.30.01 C0120, S.30.02 C0110, S.30.03 C0130
  - "… the currency used while placing the facultative cover. All the amounts must be expressed in this currency for the specific facultative cover, unless otherwise required by the national supervisory authority…"



#### **Facultative Reinsurance**

S.30.01 and S.30.02



## **Facultative Reinsurance**

- Unique Codes
  - "Risk identification code" should be consistent between S.21.02 and S.30.01
  - Reinsurance program code", "Risk identification code", "Facultative reinsurance placement identification code" should be consistent across the templates S.30.01 and S.30.02
  - "This codes must be unique and must be maintained in subsequent reports." (Q&A 913)
- Sum reinsured
  - Sum reinsured S.30.01 (C0160) should not exceed sum insured S.30.01 (C0130)
  - Sum reinsured to facultative reinsurer S.30.02 (C0120) to equal sum reinsured S.30.01 (C0160) multiplied by share reinsurer S.30.02 (C0100).



#### Reconciliation between S.21.02 and S.30.01

TOC	S.21.02.01.01	Underwriting risks non-life							
	Identification of the company / person to which the risk relates	Description risk	Line of business						
Risk identification code	C0020	C0030	C0040						
RC001	XYZ ltd.	Food Processing & Ge	Fire and other damage						
۸									

#### S.30.01.01.01

TOC	Z Axis:	Line of business [gen	Fire and other damage		
			Finite reinsurance or similar arrangements	Proportional	Identification of the company/person to which the risk relates
Reinsurance program code	Risk identification code	Facultative reinsurance placement identification code	C0050	C0060	C0070
Prog_2018	RC001	1	Other than non-tradition	Non-proportional	XYZ ltd.
	۸				

"The code is a unique identifying number assigned by the insurer that identifies the risk and shall remain unchanged for subsequent annual reports."



#### Reconciliation between S.30.01.01.01 and S.30.02.01.01

#### **S**.30.01.01.01:

TOC	Z Axis:	Line of business [ger	Fire and other damage												
			Finite reinsurance or similar arrangements	Proportional	Identification of the company/person to which the risk relates	Description risk	Description risk category covered	Validity period (star date)	t Validity period (expir date)	ry Currency	Sum insured	Type of underwriting model	Amount underwriting model	Sum reinsured on a facultative basis, with all reinsurers	Facultative reinsurance premium ceded to all reinsurers
Reinsurance program code	Risk identification code	Facultative reinsurance placement identification code	C0050	C0060	C0070	C0080	C0090	C0100	C0110	C0120	C0130	C0140	C0150	C0160	C0170
Prog 2018	RC001	1	Other than non-tradition	Non-proportional	XYZ ltd.	Food Processing & G	e Fire and Flood dama	age 2018-01-01	2018-12-31	EUR	100.000.000.00	Sum Insured [SI]	100,000,000.00	40,000,000.00	20,000.00
	٨	A				<b>,</b>									
				0.02.01	.01:										
тос	Z Axis:	Line of business [	en Fire and other												
			- Ideance to		Activity code broker	Share reinsurer (%)			cultative ceded urance premium	Annotations					
Reinsurance program code	Risk identification code	Racultative reinsurand placement identification		Code broker	C0090	C0100	C0110	C0120	C0130	C0140					
Prog-2018	RC001	1	LEI/111111111	1 LEI/AAAAAA	Intermediary for placeme	nt 25.00%	EUR	10,000,000.00	5,000.00						
Prog-2018	RC001		LEI/2222222222	2 LEI/AAAAAA	Intermediary for placeme	nt 75.00%	EUR	30,000,000.00	15,009.00						
۸	٨	^						ould sum to ^ Sł 0.01 C160 S.	nould sum to 30.01 C170						
and the second se	A 18 8 A	eannais na hÉire Bank of Ireland	eann I	⊃ay at ike un	tention to derscore	s subtle s and l	e diffe <b>r</b> e nyph <mark>en</mark>	위와유원ust 위· to 10	: )0%						

## Treaty Reinsurance

S.30.03 and S.30.04



## Treaty reinsurance

Unique Codes

""Reinsurance program code", "Treaty identification code", "Progressive section number in treaty",
 "Progressive number of surplus/layer in program" should be consistent across the templates S.30.03,
 S.30.04

"This codes must be unique and must be maintained in subsequent reports." (Q&A 913)



## **Quota Share**

Estimated Subject Premium income (C0150), Retention or priority (C0190), Limit (C0220) should be blank
 C0160 and C0200 should be completed



# QS Treaty

#### Example 1

- A Simple Quota Share Treaty
- Remember that Limit (%) (C0220) stays blank, this is reserved for Stop-Loss treaties

Remember that C0160 and C0200 are capturing the opposite effects of ceding and retaining

					-	1			1			-					
Z Axis:	1													-			
					Type of reinsurance treaty	Validity period (start date)	Validity period (expiry date)	Currency	Estimated Subject Premium income (XL- ESPI)	Gross Estimated Treaty Premium Income (proportional and non	Retention or priority (amount)	Retention or priority (%)	Limit (amount)	Limit (%)	Maximum cover per risk or event	Expected Reinsurance Commission	Expected Profit Commission
										proportional)							
Reinsurance		Section code		Line of business	C0090	C0110	C0120	C0130	C0150	C0160	C0190	C0200	C0210	C0220	C0230	C0290	C0350
program code	identification code	in the treaty	number of surplus/layer	[general]													
Prog-001	Treat-001	1	1		Quota share	2018-01-01	2018-12-31	EUR		750,000.00		25.00%	-1		50,000,000.00	17.50%	30.00%
				insurance [direct business]					This stays blank		This stays blank			This stays blank			
										۸		۸			۸		
															This doesn't		
										This is the amount		The percentage			nessecerily need		
										that the firm		that the firm will			to be -1 if the		
										expects to <b>cede</b>		retain			treaty is unlimited		



Banc Ceannais na hÉireann Central Bank of Ireland

**Excess of Loss Treaties** 



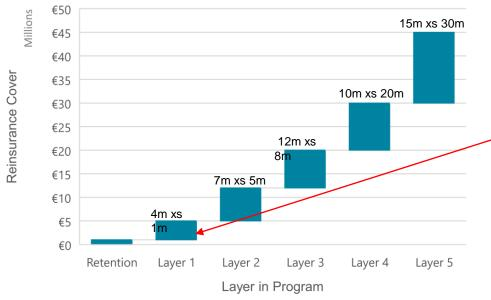
Z Axis:																		
					Quantity of surplus/layers in program	Description risk category covered	Type of reinsurance treaty	Type of underwriting model	Estimated Subject Premium income (XL ESPI)	Gross Estimated Treaty Premium Income (proportional and non proportional)	Aggregate deductibles (%)	Retention or priority (amount)	Limit (amount)	Maximum cover per risk or event	Maximum cover per treaty	Number of reinstatements	Descriptions of reinstatements	XL rate 1
Reinsurance program code	Treaty identification code	Section code in the treaty	Progressive number of surplus/layer	Line of business [general]	C0050	C0080	C0090	C0140	C0150	C0160	C0180	C0190	C0210	C0230	C0240	C0250	C0260	C0360
Property XOL	1st Layer	1		Fire and other damage to property insurance [direct business]	5	Property XOL - Layer 1	Excess of loss [per risk]	Sum Insured [SI]	10,000,000.00			1,000,000.00	5,000,000.00	4,000,000.00	12,000,000.00		3@100%	3.50%
Property XOL	2nd Layer	1		Fire and other damage to property insurance [direct business]	5	Property XOL - Layer 2	Excess of loss [per risk]	Sum Insured [SI]	10,000,000.00	300,000.00		5,000,000.00	12,000,000.00	7,000,000.00	21,000,000.00	3	3@100%	3.00%
Property XOL	3rd Layer	1		Fire and other damage to property insurance [direct business]	5	Property XOL - Layer 3	Excess of loss [per risk]	Sum Insured [SI]	10,000,000.00	250,000.00		12,000,000.00	20,000,000.00	8,000,000.00	16,000,000.00	2	2@100%	2.50%
Property XOL	4th Layer	1		Fire and other damage to property insurance [direct business]	5	Property XOL - Layer 4	Excess of loss [per risk]	Sum Insured [SI]	10,000,000.00	200,000.00		20,000,000.00	30,000,000.00	10,000,000.00	20,000,000.00	2	2@100%	2.00%
Property XOL	5th Layer	1		Fire and other damage to property insurance [direct business]	5	Property XOL - Layer 5	Excess of loss [per risk]	Sum Insured [SI]	10,000,000.00	150,000.00		30,000,000.00	45,000,000.00	15,000,000.00	15,000,000.00	1	1@100%	1.50%

- Key point is that C210 'Limit' should always be larger than C190 'Retention'
- Some firms are using Limit to express the quantum of cover that the treaty provides
- See Q&A 1103

- C0160 = C0150 \* C0360
- C0150 should be the estimated reinsurance premium over the life of the contract
- Yes, this can be difficult to estimate for multi-year life contracts, please try and give a reasonable estimate



Z Axis:																		
					Quantity of surplus/layers in program	Description risk category covered	Type of reinsurance treaty	Type of underwriting model	Estimated Subject Premium income (XL ESPI)	Gross Estimated Treaty Premium Income (proportional and non proportional)	Aggregate deductibles (%)	Retention or priority (amount)	Limit (amount)	Maximum cover per risk or event	Maximum cover per treaty	Number of reinstatements	Descriptions of reinstatements	XL rate 1
Reinsurance program code	Treaty identification code	Section code in the treaty	Progressive number of surplus/layer	Line of business [general]	C0050	C0080	C0090	C0140	C0150	C0160	C0180	C0190	C0210	C0230	C0240	C0250	C0260	C0360
Property XOL	1st Layer	1	1	Fire and other damage to property insurance [direct business]	5	Property XOL - Layer 1	Excess of loss [per risk]	Sum Insured [SI]	10,000,000.00	350,000.00		1,000,000.00	5,000,000.00	4,000,000.00	12,000,000.00	3	3@100%	3.50%
Property XOL	2nd Layer	1	2	Fire and other damage to property insurance [direct business]	5	Property XOL - Layer 2	Excess of loss [per risk]	Sum Insured [SI]	10,000,000.00	300,000.00		5,000,000.00	12,000,000.00	7,000,000.00	21,000,000.00	3	3@100%	3.00%
Property XOL	3rd Layer	1	3	Fire and other damage to property insurance [direct business]	5	Property XOL - Layer 3	Excess of loss [per risk]	Sum Insured [SI]	10,000,000.00	250,000.00		12,000,000.00	20,000,000.00	8,000,000.00	16,000,000.00	2	2@100%	2.50%
Property XOL	4th Layer	1	4	Fire and other damage to property insurance [direct business]	5	Property XOL - Layer 4	Excess of loss [per risk]	Sum Insured [SI]	10,000,000.00	200,000.00		20,000,000.00	30,000,000.00	10,000,000.00	20,000,000.00	2	2@100%	2.00%
Property XOL	5th Layer	1	5	Fire and other damage to property insurance [direct business]	5	Property XOL - Layer 5	Excess of loss [per risk]	Sum Insured [SI]	10,000,000.00	150,000.00		30,000,000.00	45,000,000.00	15,000,000.00	15,000,000.00	1	1@100%	1.50%

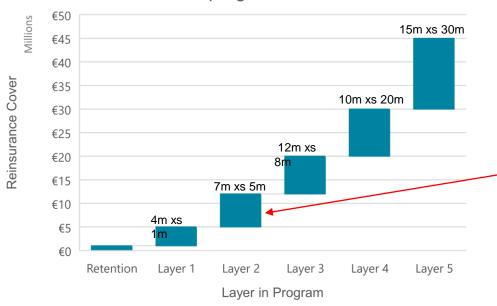


Retention or priority (amount)	Limit (amount)	Maximum cover per risk or event	Maximum cover per treaty	Number of reinstatements	Descriptions of reinstatements
C0190	C0210	C0230	C0240	C0250	C0260
1,000,000.00	5,000,000.00	4,000,000.00	12,000,000.00	3	3@100%
5,000,000.00	12,000,000.00	7,000,000.00	21,000,000.00	3	3@100%
12,000,000.00	20,000,000.00	8,000,000.00	16,000,000.00	2	2@100%
20,000,000.00	30,000,000.00	10,000,000.00	20,000,000.00	2	2@100%
30,000,000.00	45,000,000.00	15,000,000.00	15,000,000.00	1	1@100%



Banc Ceannais na hÉireann Central Bank of Ireland

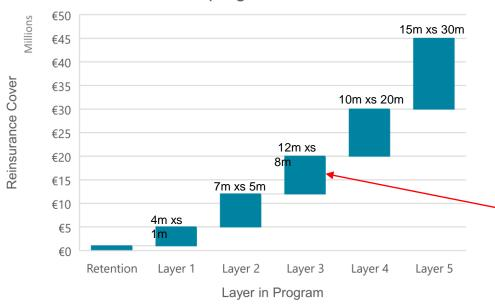
Z Axis:																		
					Quantity of surplus/layers in program	Description risk category covered	Type of reinsurance treaty	Type of underwriting model	Estimated Subject Premium income (XL ESPI)	Gross Estimated Treaty Premium Income (proportional and non proportional)	Aggregate deductibles (%)	Retention or priority (amount)	Limit (amount)	Maximum cover per risk or event	Maximum cover per treaty	Number of reinstatements	Descriptions of reinstatements	XL rate 1
Reinsurance program code	Treaty identification code	Section code in the treaty	Progressive number of surplus/layer	Line of business [general]	C0050	C0080	C0090	C0140	C0150	C0160	C0180	C0190	C0210	C0230	C0240	C0250	C0260	C0360
Property XOL	1st Layer	1	1	Fire and other damage to property insurance [direct business]	5	Property XOL - Layer 1	Excess of loss [per risk]	Sum Insured [SI]	10,000,000.00	350,000.00		1,000,000.00	5,000,000.00	4,000,000.00	12,000,000.00	3	3@100%	3.50%
Property XOL	2nd Layer	1	2	Fire and other damage to property insurance [direct business]		Property XOL - Layer 2	Excess of loss [per risk]	Sum Insured [SI]	10,000,000.00	300,000.00		5,000,000.00	12,000,000.00	7,000,000.00			3@100%	3.00%
Property XOL	3rd Layer	1	3	Fire and other damage to property insurance [direct business]		Property XOL - Layer 3	Excess of loss [per risk]	Sum Insured [SI]	10,000,000.00	250,000.00		12,000,000.00	20,000,000.00	8,000,000.00	16,000,000.00		2@100%	2.50%
	4th Layer	1	4	Fire and other damage to property insurance [direct business]		Property XOL - Layer 4	Excess of loss [per risk]	Sum Insured [SI]	10,000,000.00	200,000.00		20,000,000.00	30,000,000.00	10,000,000.00			2@100%	2.00%
Property XOL	5th Layer	1	5	Fire and other damage to property insurance [direct business]	5	Property XOL - Layer 5	Excess of loss [per risk]	Sum Insured [SI]	10,000,000.00	150,000.00		30,000,000.00	45,000,000.00	15,000,000.00	15,000,000.00	1	1@100%	1.50%



Retention or priority (amount)	Limit (amount)	Maximum cover per risk or event	Maximum cover per treaty	Number of reinstatements	Descriptions of reinstatements
C0190	C0210	C0230	C0240	C0250	C0260
1,000,000.00	5,000,000.00	4,000,000.00	12,000,000.00	3	3@100%
5,000,000.00	12,000,000.00	7,000,000.00	21,000,000.00	3	3@100%
12,000,000.00	20,000,000.00	8,000,000.00		2	2@100%
20,000,000.00	30,000,000.00	10,000,000.00	20,000,000.00	2	2@100%
30,000,000.00	45,000,000.00	15,000,000.00	15,000,000.00	1	1@100%

Banc Ceannais na hÉireann Central Bank of Ireland

Z Axis:																		
					Quantity of surplus/layers in program	Description risk category covered	Type of reinsurance treaty	Type of underwriting model	Estimated Subject Premium income (XL ESPI)	Gross Estimated Treaty Premium Income (proportional and non proportional)	Aggregate deductibles (%)	Retention or priority (amount)	Limit (amount)	Maximum cover per risk or event	Maximum cover per treaty	Number of reinstatements	Descriptions of reinstatements	XL rate 1
Reinsurance program code	Treaty identification code	Section code in the treaty	Progressive number of surplus/layer	Line of business [general]	C0050	C0080	C0090	C0140	C0150	C0160	C0180	C0190	C0210	C0230	C0240	C0250	C0260	C0360
Property XOL	1st Layer	1	1	Fire and other damage to property insurance [direct business]	5	Property XOL - Layer 1	Excess of loss [per risk]	Sum Insured [SI]	10,000,000.00	350,000.00		1,000,000.00	5,000,000.00	4,000,000.00	12,000,000.00	3	3@100%	3.50%
Property XOL	2nd Layer	1	2	Fire and other damage to property insurance [direct business]		Property XOL - Layer 2	Excess of loss [per risk]	Sum Insured [SI]	10,000,000.00	300,000.00		5,000,000.00	12,000,000.00	7,000,000.00	21,000,000.00		3@100%	3.00%
Property XOL	3rd Layer	1	3	Fire and other damage to property insurance [direct business]		Property XOL - Layer 3	Excess of loss [per risk]	Sum Insured [SI]	10,000,000.00	250,000.00		12,000,000.00	20,000,000.00	8,000,000.00	16,000,000.00		2@100%	2.50%
Property XOL	4th Layer	1	4	Fire and other damage to property insurance [direct business]		Property XOL - Layer 4	Excess of loss [per risk]	Sum Insured [SI]	10,000,000.00	200,000.00		20,000,000.00	30,000,000.00	10,000,000.00	20,000,000.00		2@100%	2.00%
Property XOL	5th Layer	1	5	Fire and other damage to property insurance [direct business]	5	Property XOL - Layer 5	Excess of loss [per risk]	Sum Insured [SI]	10,000,000.00	150,000.00		30,000,000.00	45,000,000.00	15,000,000.00	15,000,000.00	1	1@100%	1.50%

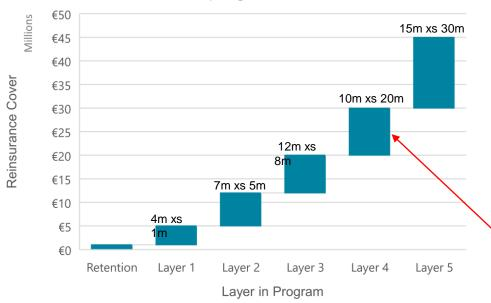


Retention or priority (amount)	Limit (amount)	Maximum cover per risk or event	Maximum cover per treaty	Number of reinstatements	Descriptions of reinstatements
C0190	C0210	C0230	C0240	C0250	C0260
1,000,000.00	5,000,000.00	4,000,000.00		3	3@100%
5,000,000.00	12,000,000.00	7,000,000.00	21,000,000.00	3	3@100%
12,000,000.00	20,000,000.00	8,000,000.00		2	2@100%
20,000,000.00	30,000,000.00	10,000,000.00		2	2@100%
30,000,000.00	45,000,000.00	15,000,000.00	15,000,000.00	1	1@100%



Banc Ceannais na hÉireann Central Bank of Ireland

Z Axis:																		
					Quantity of surplus/layers in program	Description risk category covered	Type of reinsurance treaty	Type of underwriting model	Estimated Subject Premium income (XL ESPI)	Gross Estimated Treaty Premium Income (proportional and non proportional)	Aggregate deductibles (%)	Retention or priority (amount)	Limit (amount)	Maximum cover per risk or event	Maximum cover per treaty	Number of reinstatements	Descriptions of reinstatements	XL rate 1
Reinsurance program code	Treaty identification code	Section code in the treaty	Progressive number of surplus/layer	Line of business [general]	C0050	C0080	C0090	C0140	C0150	C0160	C0180	C0190	C0210	C0230	C0240	C0250	C0260	C0360
Property XOL	1st Layer	1	1	Fire and other damage to property insurance [direct business]	5	Property XOL - Layer 1	Excess of loss [per risk]	Sum Insured [SI]	10,000,000.00	350,000.00		1,000,000.00	5,000,000.00	4,000,000.00	12,000,000.00	3	3@100%	3.50%
Property XOL	2nd Layer	1	2	Fire and other damage to property insurance [direct business]	5	Property XOL - Layer 2	Excess of loss [per risk]	Sum Insured [SI]	10,000,000.00	300,000.00		5,000,000.00	12,000,000.00	7,000,000.00	21,000,000.00	3	3@100%	3.00%
Property XOL	3rd Layer	1	3	Fire and other damage to property insurance [direct business]	5	Property XOL - Layer 3	Excess of loss [per risk]	Sum Insured [SI]	10,000,000.00	250,000.00		12,000,000.00	20,000,000.00	8,000,000.00	16,000,000.00	2	2@100%	2.50%
Property XOL	4th Layer	1	4	Fire and other damage to property insurance [direct business]	5	Property XOL - Layer 4	Excess of loss [per risk]	Sum Insured [SI]	10,000,000.00	200,000.00		20,000,000.00	30,000,000.00	10,000,000.00	20,000,000.00	2	2@100%	2.00%
Property XOL	5th Layer	1	5	Fire and other damage to property insurance [direct business]	5	Property XOL - Layer 5	Excess of loss [per risk]	Sum Insured [SI]	10,000,000.00	150,000.00		30,000,000.00	45,000,000.00	15,000,000.00	15,000,000.00	1	1@100%	1.50%

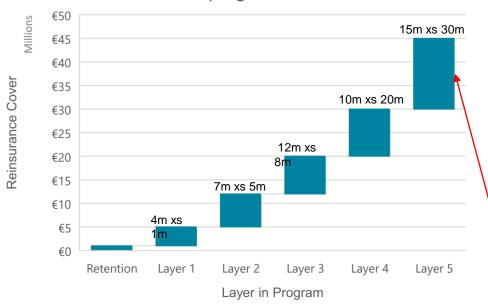


Retention or priority (arnount)	Limit (amount)	Maximum cover per risk or event	Maximum cover per treaty	Number of reinstatements	Descriptions of reinstatements
C0190	C0210	C0230	C0240	C0250	C0260
1,000,000.00	5,000,000.00	4,000,000.00		3	3@100%
5,000,000.00	12,000,000.00	7,000,000.00	21,000,000.00	3	3@100%
12,000,000.00	20,000,000.00	8,000,000.00	16,000,000.00	2	2@100%
20,000,000.00	30,000,000.00	10,000,000.00	20,000,000.00	2	2@100%
30,000,000.00	45,000,000.00	15,000,000.00	15,000,000.00	1	1@100%



Banc Ceannais na hÉireann Central Bank of Ireland

Z Axis:																		
					Quantity of surplus/layers in program	Description risk category covered	Type of reinsurance treaty	Type of underwriting model	Estimated Subject Premium income (XL ESPI)	Gross Estimated Treaty Premium Income (proportional and non proportional)	Aggregate deductibles (%)	Retention or priority (amount)	Limit (amount)	Maximum cover per risk or event	Maximum cover per treaty	Number of reinstatements	Descriptions of reinstatements	XL rate 1
Reinsurance program code	Treaty identification code	Section code in the treaty	Progressive number of surplus/layer	Line of business [general]	C0050	C0080	C0090	C0140	C0150	C0160	C0180	C0190	C0210	C0230	C0240	C0250	C0260	C0360
Property XOL	1st Layer	1	1	Fire and other damage to property insurance [direct business]	5	Property XOL - Layer 1	Excess of loss [per risk]	Sum Insured [SI]	10,000,000.00	350,000.00		1,000,000.00	5,000,000.00	4,000,000.00	12,000,000.00	3	3@100%	3.50%
Property XOL	2nd Layer	1	2	Fire and other damage to property insurance [direct business]	5	Property XOL - Layer 2	Excess of loss [per risk]	Sum Insured [SI]	10,000,000.00	300,000.00		5,000,000.00	12,000,000.00	7,000,000.00	21,000,000.00	3	3@100%	3.00%
Property XOL	3rd Layer	1	3	Fire and other damage to property insurance [direct business]	5	Property XOL - Layer 3	Excess of loss [per risk]	Sum Insured [SI]	10,000,000.00	250,000.00		12,000,000.00	20,000,000.00	8,000,000.00	16,000,000.00	2	2@100%	2.50%
Property XOL	4th Layer	1	4	Fire and other damage to property insurance [direct business]	5	Property XOL - Layer 4	Excess of loss [per risk]	Sum Insured [SI]	10,000,000.00	200,000.00		20,000,000.00	30,000,000.00	10,000,000.00	20,000,000.00	2	2@100%	2.00%
Property XOL	5th Layer	1	5	Fire and other damage to property insurance [direct business]	5	Property XOL - Layer 5	Excess of loss [per risk]	Sum Insured [SI]	10,000,000.00	150,000.00		30,000,000.00	45,000,000.00	15,000,000.00	15,000,000.00	1	1@100%	1.50%



Retention or priority (arnount)	Limit (amount)	Maximum cover per risk or event	Maximum cover per treaty	Number of reinstatements	Descriptions of reinstatements
C0190	C0210	C0230	C0240	C0250	C0260
1,000,000.00	5,000,000.00	4,000,000.00	12,000,000.00	3	3@100%
5,000,000.00	12,000,000.00	7,000,000.00	21,000,000.00	3	3@100%
12,000,000.00	20,000,000.00	8,000,000.00	16,000,000.00	2	2@100%
20,000,000.00	30,000,000.00	10,000,000.00	20,000,000.00	2	2@100%
30,000,000.00	45,000,000.00	15,000,000.00	15,000,000.00	1	1@100%



Banc Ceannais na hÉireann Central Bank of Ireland

#### Multiline

#### Multiline is for:

Treaties with multiple LOB

#### Where

Terms of cover differ between LOB

But

A split by LOB is not possible



## Multiline

- Example 1: Large QS arrangement
- Treaty with multiple LOB Where Terms of cover differ between LOB And a split by LOB is possible
- Multiline is not appropriate here



## Multiline

- Example 1: Large QS arrangement
- Treaty with multiple LOB Where Terms of cover differ between LOB And a split by LOB is possible

### Multiline is not appropriate here

Z Axis:													
					Type of reinsurance treaty	Currency	Type of underwriting model	Gross Estimated Treaty Premium Income (proportional and non proportional)	Retention or priority (%)	Limit (amount)	Maximum cover per risk or event	Expected Reinsurance Commission	Expected Profit Commission
Reinsurance program code	Treaty identification code	Section code in the treaty	Progressive number of	Line of business [general]	C0090	C0130	C0140	C0160	C0200	C0210	C0230	C0290	C0350
Ireland 2018 Prog	Treat-001	0	1	Motor vehicle liability insurance [direct business]		EUR	Sum Insured [SI]	50,000,000.00	10.00%	-1.00	-1.00	10.00%	0.00%
Ireland 2018 Prog	Treat-001	1	1	Fire and other damage to property insurance [direct business]	Quota share	EUR	Sum Insured [SI]	150,000,000.00	20.00%	-1.00	1,495,000.00	30.00%	7.00%
Ireland 2018 Prog	Treat-001	2	1	Marine, aviation and transport insurance [direct business]	Quota share	EUR	Sum Insured [SI]	29,000,000.00	15.00%	-1.00	14,000,000.00	23.00%	2.00%
Ireland 2018 Prog	Treat-001	3	1	Other motor insurance [accepted proportional reinsurance]	Quota share	EUR	Sum Insured [SI]	190,000,000.00	50.00%	-1.00	2,000,000.00	14.00%	0.00%



## Multiline

- Example 1: Large QS arrangement
- Treaty with multiple LOB Where Terms of cover differ between LOB And a split by LOB is possible

### Multiline is not appropriate here

Z Axis:													
					Type of reinsurance treaty	Currency	Type of underwriting model	Gross Estimated Treaty Premium Income (proportional and non proportional)	Retention or priority (%)	Limit (amount)	Maximum cover per risk or event	Expected Reinsurance Commission	Expected Profit Commission
Reinsurance program code	Treaty identification code	Section code in the treaty	Progressive number of	Line of business [general]	C0090	C0130	C0140	C0160	C0200	C0210	C0230	C0290	C0350
Ireland 2018 Prog	Treat-001	0	1	Motor vehicle liability insurance [direct business]		EUR	Sum Insured [SI]	50,000,000.00	10.00%	-1.00	-1.00	10.00%	0.00%
Ireland 2018 Prog	Treat-001	1	1	Fire and other damage to property insurance [direct business]	Quota share	EUR	Sum Insured [SI]	150,000,000.00	20.00%	-1.00	1,495,000.00	30.00%	7.00%
Ireland 2018 Prog	Treat-001	2	1	Marine, aviation and transport insurance [direct business]	Quota share	EUR	Sum Insured [SI]	29,000,000.00	15.00%	-1.00	14,000,000.00	23.00%	2.00%
Ireland 2018 Prog	Treat-001	3	1	Other motor insurance [accepted proportional reinsurance]	Quota share	EUR	Sum Insured [SI]	190,000,000.00	50.00%	-1.00	2,000,000.00	14.00%	0.00%

Parameters of the treaty have been agreed separately for each LOB



## Multiline

- Example 2: Life and Serious Illness reinsurance with different retentions, premium has been negotiated for portfolio of risks as a whole
- Treaty with multiple LOB Where Terms of cover differ between LOB And a split by LOB is not possible
- Multiline is appropriate here
- Note that the premium payable cannot be split by LOB as it has been negotiated for a portfolio of risks

Z Axis:													
					Description risk category covered	Type of reinsurance treaty	Gross Estimated Treaty Premium Income (proportional and non proportional)	Retention or priority (amount)	Retention or priority (%)	Limit (amount)	Limit (%)	Maximum cover per risk or event	Maximum cover per treaty
Reinsurance program code	Treaty identification	Section code in the treaty	Progressive number of	Line of business [general]	C0080	C0090	C0160	C0190	C0200	C0210	C0220	C0230	C0240
Life Prog	Treat-001		1	Multiline		Other proportional treati	12,500,000.00						-1.00
Life Prog	Treat-001	1	1	Health SLT	Serious Illness	Other proportional treaties		100,000.00	20.00%	1,200,000.00		-1.00	-1.00
Life Prog	Treat-001	2	1	Other life	Life	Other proportional treati	es	20,000.00	45.00%	1,200,000.00		-1.00	-1.00



Banc Ceannais na hÉireann Central Bank of Ireland

## **Reinsurer and Broker**

- Each Code of Reinsurer used in 30.02.01.01 and 30.02.01.02,the correspondent details should appear in 30.02.01.03
- Each Code Broker used in 30.02.01.01 and 30.02.01.02, the correspondent details should appear in 30.02.01.04
- Each Code of Reinsurer used in S.30.04.01.01 the correspondent details should appear in 30.04.01.02
- Each Code Broker used in S.30.04.01.01 the correspondent details should appear in 30.04.01.02



### **Reinsurer and Broker**

								Activity code broker	Share reinsurer (%)	Exposure ceded for reinsurer's share (amount)
S.30.04.zz.01 line identification	Reinsurance program code	Treaty identification code	Section code in the treaty	Progressive number of surplus/layer in program		Code collateral/guarantee provider	Code broker	C0090	C0100	C0110
	Prog_2018	Treat_1	1	1	LEV111111111111111111111111111111111111		LEI/1234567 89012345678 90		25.00%	100000.00
	Legal name reinsurer	Type of reinsurer	Country of residency	External rating	Nominated ECAI	Credit quality step	Internal rating			

		Legal name reinsurer	Type of reinsurer	Country of residency	External rating assessment by nominated ECAI	Nominated ECAI	Credit quality step	Internal rating	$\mathbf{i}$		Legal name broker
	Code reinsurer	C0200	C0210	C0220	C0230	C0240	C0250	C0260		Code broker	C0290
I	LEV/1111111111111111111111111	Reir 1	External reinsurer	Ireland		Standard & Poor's Credit Market Services Europe Limited (LEI code: 549300363WVTTH0TW460 )	Credit quality step 0			El/12345678 90123456789 0	Broker Name



Banc Ceannais na hÉireann Central Bank of Ireland



Banc Ceannais na hÉireann Central Bank of Ireland

Eurosystem



## **Onsite Thematic Regulatory Reporting Inspections**

Susan Forristal - Onsite Inspections Team



## Agenda

Introduction

- Solvency II requirements for Regulatory Reporting
- Scope of the Thematic Onsite Inspection on Regulatory Reporting
- Good Practices observed
- Poor Practices observed





## Solvency II

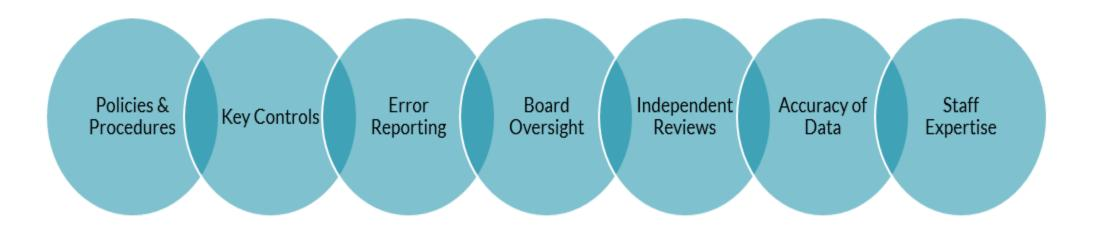
- Supervisory Reporting Policy
- Directors Accuracy Certificate
- Robust Control Framework
- Appropriate Reporting Arrangements
- Independent External Review of Relevant Elements of SFCR





## Thematic Inspections on Regulatory Reporting

Question: Have Insurance firms established a robust, documented and quality assured, end-to-end process for the creation, validation, sign off and transmission of the Solvency II returns?





## **Thematic Findings: Dear CEO Letter**

What were the good practices observed during the Inspection?

- Effective Governance
- 2<sup>nd</sup> & 3<sup>rd</sup> Line Involvement
- Effective Policies and Procedures
- Assured Key Controls
- Error Management Processes
- Consideration of Key Person Risks
- Training
- Data Quality



Banc Ceannais na hÉireann Central Bank of Ireland <sub>Eurosystem</sub>

	Sec. M	Centra
	25	Eurosyst
CEO Name		
Insurance Undertaking Name		T +353 1
Address1		
Address2		Bosna OP Baile Áth
Address3		Po Bax No
Address4		Dublin I,
Address5		www.ce

Banc Ceannais na hÉireann Central Bank of Ireland

+353 1 224 6000 | +353 1 671 5550

Bosen OP 559, Selid Wapping Nas, Cé an Phoin Thuaidh, Baile Átha Citath 1, Binn. Pr Der Na. 559, New Hispping Street, North Hall Quey, Bublin 1, Deland.

www.centralbank.i

16 April 2018

RE: Solvency II Regulatory Reporting

Dear CEO Name,

Since the introduction of Solvency II in 2016, the Central Bank has received one annual, and a series of quarterly Quantitative Reporting Templates (QRTs) and National Specific Templates (NSTs). The purpose of this letter is to share observations from our analysis of QRT/NST submissions to date and our observations from recent onsite inspections into the governance, controls and data quality around regulatory reporting.

This letter should be shared with the Board of your regulated entity and be considered in the context of the directors' accuracy certificates. It is the Central Bank's intention to follow up directly with those that have signed the accuracy certificates on instances where inaccuracies are evident in the next annual submissions.

It is essential that (relinsurance undertakings have a robust regulatory reporting framework in place. Regulatory returns are used to inform the Central Bank's assessment of (re)insurance undertaking's risk profile and to assess the financial position of (re)insurance undertakings. All (re)insurance undertakings have an obligation, codified in conditions of authorisation, that they will not provide information to the Central Bank, which they know, or ought reasonably to know, is false or misleading.



## Thematic Findings: Dear CEO Letter

What were the <u>poor</u> practices observed during the Inspection?

- Ineffective or Absent Governance
- No or little 2<sup>nd</sup> & 3<sup>rd</sup> Line Involvement
- Absence of Policies and Procedures
- Absence of Key Controls
- No Error Management Processes & Repeated Errors
- Insufficient Mitigation of People Risks
- No Training @ Operational or Board Level
- Poor Data Quality



Banc Ceannais na hÉireann Central Bank of Ireland

	ALC: NO	Banc Ceannais na hÉireann Central Bank of Ireland Euroysten
CEO Name Insurance Undertaking Name Address1 Address2 Address3 Address4 Address5		T +393 1 224 6000 F +393 1 671 5550 Boste OP 559, Stellt Wapping Naa, Cé an Phoin Thuaidh Belle Althe Clait I, Binn. Je Dez Jin, 539, Jene Hopping Street, North Hall Quer, Johns F, Johand www.centralbank.ie
16 April 2018 RE: Solvency II Regulatory Reporting		

Dear CEO Name .

Since the introduction of Solvency II in 2016, the Central Bank has received one annual, and a series of guarterly Quantitative Reporting Templates (QRTs) and National Specific Templates (NSTs). The purpose of this letter is to share observations from our analysis of QRT/NST submissions to date and our observations from recent onsite inspections into the governance, controls and data quality around regulatory reporting.

This letter should be shared with the Board of your regulated entity and be considered in the context of the directors' accuracy certificates. It is the Central Bank's intention to follow up directly with those that have signed the accuracy certificates on instances where inaccuracies are evident in the next annual submissions.

It is essential that (re)insurance undertakings have a robust regulatory reporting framework in place. Regulatory returns are used to inform the Central Bank's assessment of (re)insurance undertaking's risk profile and to assess the financial position of (re)insurance undertakings. All (re)insurance undertakings have an obligation, codified in conditions of authorisation, that they will not provide information to the Central Bank, which they know, or ought reasonably to know, is false or misleading.



## Summary & Conclusions

Three key takeaways from the Onsite Inspections conducted are as follows:

- (i) Companies should have a **robust control framework that is documented**
- (ii) Companies should understand the importance of the 2<sup>nd</sup> and 3<sup>rd</sup> Line of Defence involvement in the regulatory reporting process
- (iii) And companies should understand that by signing the Accuracy Certificate, the **Directors are attesting to** the accuracy of <u>all</u> information provided

Controls should not just be a 'tick box"; if QRT/NSTs are complete, correct and accurate first time, no resubmissions will be required





Banc Ceannais na hÉireann Central Bank of Ireland

Eurosystem



## Life technical provisions – key reporting issues

John Daniels – Actuarial analytics



## S.12.01 - Life and Health SLT Technical Provisions

Compare annual return against quarterly return

- Check S.12.01 Technical Provisions against Balance Sheet SE.02.01.16
  - S.12.01 Gross Technical Provisions (Gross TPs calculated as a whole; Gross BE; Risk Margin) against those in the Balance Sheet SE.02.01.16 (for Unit Linked, Life and Health SLT)
  - □ S.12.01 Reinsurance Recoverable against Balance Sheet SE.02.01.16
- Line of Business with Premium reported in the P&L S.05.01.01.02 would be expected to have non-zero Technical Provisions for corresponding Lines of business in S.12.01
- Gross Best Estimate reported in R0030 checked against sum of present value of outflows (R0230 + R0240 + R0250 + R0260) less present value of inflows (R0270 + R0280) for each line of business
- > Where adjustment to the TPs are reported in S.12 these should also appear in S.22
- > Where a firm has some Life Technical Provisions in S.12 then we would expect to see a positive Life SCR reported in S.25



Banc Ceannais na hÉireann Central Bank of Ireland

## S.12.02 - Gross TP / Gross BE for different countries

- Check that the sum of the values in S.12.02 across Home, Countries outside the materiality threshold and Countries inside the materiality threshold equals the Gross TP calculated as a Whole plus the Gross BE reported in S.12.01
  - $\Box$  S.12.02.01.01 + S.12.02.01.02 = S.12.01.01.01 *R0010* + *R0030* + *R0110* + *R0120*
  - Check is performed at a line of business level



## S.12.01 and S.12.02 - Comments

### S.12.01 Comments

- > A number of firms had inconsistent lines of business reported between S.12.01 and S.05.01.01.02
- For many firms the present values of cashflows underlying the BE reported in rows R0230 to R0280 did not correspond with the reported Gross BE in R0030 (in particular unit linked funds)
- > S.12.01 R0230 to R0280 should be present values, ie. discounted future cashflows
- > S.12.01 R0230 to R0280 should typically have a positive sign

### S.12.02 Comments

- S.12.02 should exclude the Risk Margin
- > A number of firms had inconsistent lines of business reported between S.12.01 and S.12.02



## S.13 - Best Estimate - Life

- S.13 should give the cashflows underlying the present values in S12.01 R0230 to R0280 (and hence the cashflows underlying the Gross BE in S.12.01)
  - □ The S.13 cashflows are the undiscounted cashflows
  - Check that the Present Values reported in S.12.01 approximately equal to the calculated discounted value of the
    - S.13 future cashflows
    - S.12.01 BE Present Values  $\approx S.13$  Present Values  $= \sum_t CF_t / (1 + RDR_t)^t$
  - Known issues with check: different currencies (and hence yield curves) of future cashflows aggregated in QRT, discounting frequency of BE may not be annual, cashflows beyond 30 years are aggregated in QRT, etc.
- Similar check for the Reinsurance Recoverables
  - S. 12.01 C0150, C0210 \ R0080 approximately equals present value of S. 13 C0290



## S.13 - Comments

Some firms did not populate S.13, but did populate S.12

> Line of business reporting inconsistencies (column misclassifications) between S.13. and S.12

Incorrectly identifying cash-in flows with negative signs – all values should be reported as positive values unless otherwise stated

A number of firms excluded policyholder cashflows from the S.13 C0050 Future Benefits for Index linked and unit-linked insurance



## S.14 - Life obligation analysis

> Check that the Best Estimate and TPs calculated as a whole in *S.14.01.01.03 C0180* equal those in *S.12.01* 

> Check that the Surrender value in S.14.01.01.03 C0200 equals that in S.12.01 R0300

> Check on the Gross Written Premium between S.14.01.01.01 C0060 and S.05.01.01.02 R1410\C0300

> Check that the number of contracts in *S.14.01.01.01 C0040* are positive whole numbers

> Check that the number of new contracts in S.14.01.01.01 C0050 are non-negative whole numbers



## S.14 - Comments

- > S.14 should be reported where S.12 is reported
  - □ A number of firms submitted an incomplete S.14

### > The Technical Provisions in S.14 C0180 include accepted reinsurance business (cf. EIOPA Q&A)

> ITS instruction for S.14 C0180 updated (expended from solely BE to BE plus TP calculated as a whole)





Banc Ceannais na hÉireann Central Bank of Ireland

Eurosystem



## **Qualitative reporting**

John Fitzgerald – Head of domestic non-life



## Points for Discussion

➢ Full RSR

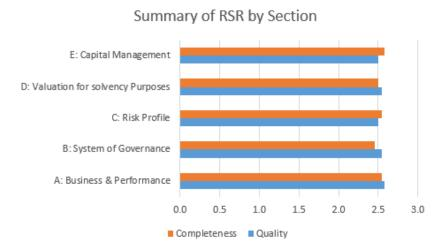
Summary RSR

> Guidance on reporting in a "machine readable format"





## Full RSR



- Generally average (2) to good (3) in terms of completeness / quality of disclosure
- Information generally in line with supervisors expectations
- Some changes to standardised sections and numbering
- Examples of poor use of cross referencing other documentation

#### The summary

which shall in particular highlight any material changes that have occurred in the undertaking's business and performance, system of governance, risk profile, valuation for solvency purposes and capital management over the reporting period, and provide a concise explanation about the causes and effects of such changes. The summary must include information on the ORSA for the purpose of Article 45(6) of Directive 2009/139/EC.



Banc Ceannais na hÉireann Central Bank of Ireland

- Missing or not in line with requirements
- Not forward looking

## Full RSR

- A Business & Performance
- A.1 Business Overview
- A.2 Underwriting Performance
- A.3 Investment Performance
- A.4 Other Activities Performance
- A.5 Any Other Information
- B System of Governance
- B.1 General Overview
- B.2 F&P requirements
- B.3 Risk Management system / ORSA
- B.4 Internal Control System
- B.5 Internal Audit Function
- B.6 Actuarial Function
- B.7 Outsourcing
- B.8 Any other Information

- Projections missing or inconsistent
- Missing information Branches / risk mitigation
- Factors affecting performance minimal discussion

- Outsourcing insufficient disclosure
- Other material risks not included in SCR Not referenced
- Internal audit Function limited disclosure



Banc Ceannais na hÉireann Central Bank of Ireland

## Full RSR

- C Risk Profile (over planning period)
  C.1 Underwriting Risk
  C.2 Market Risk
  C.3 Credit Risk
  C.4 Liquidity Risk
  C.5 Operational Risk
  C.6 Other Material Risks
  C.7 Any other Information
  D Valuation for solvency Purposes
  D.1 Assets
  D.2 Technical Provisions
  D 2 Other Lipbilities
- D.3 Other Liabilities
- D.4 Alternative methods for valuation
- D.5 Any Other Information
- E Capital Management
- E.1 Own Funds
- E.2 SCR and MCR
- E.3 Duration based equity risk sub-module
- E.4 Differences between SF and IM
- E.5 Risk of non-compliance with SCR/MCR
- E.6 Any other Information



Banc Ceannais na hÉireann Central Bank of Ireland ٠

- Impact of business strategy on risk profile missing / inconsistent
- Limited information on how risks are mitigated
- Stress testing, sensitivity analysis and risk concentrations

- Technical area supplemental to SFCR
- Specific disclosures omitted or not identified as not applicable

- Development of SCR / Own Funds over planning period lack of detail
- Possibility of non-compliance with SCR

## Summary RSR

## Dear CEO letter (20<sup>th</sup> December 2017)

Reporting during each of the intervening 2 years should consist of the RSR summary section. This summary is required to detail any material changes that have occurred in the undertaking's business and performance, system of governance, risk profile, valuation for solvency purposes and capital management over the reporting period and provide a concise explanation about the causes and effects of such changes. For clarification purposes, it is expected that all undertakings will submit a summary section either outlining material changes as prescribed above or noting no material changes.



Banc Ceannais na hÉireann Central Bank of Ireland

- Mixed Approach Full "mini" RSR ranging to very minimalist overview
- Increased use of broadly referencing other documentation
- Questionable application of cut-offs / Missing information
- Excessive or irrelevant disclosure diluting key message
- Indicates that firms may not be giving sufficient attention to the purpose of the RSR.

## Guidance on reporting in a "machine readable format"

## Dear CEO letter (20<sup>th</sup> December 2017)

The Central Bank request that all future RSR summary section and full reports are submitted via the ONR platform and are in a machine readable format.

Also applies to SFCR

### Do:

- Save as v's Scan
- Ensure all required templates are included within Annex 1.
- Ensure no columns are missing from a template within Annex 1.
- Provide all templates inside original template gridlines

### Do Not:

- Use embedded images for templates within Annex I
- Add descriptive columns within the template. (If required for other stakeholders, please locate such descriptions beside an intact template, rather than altering the layout of the template).
- Split templates horizontally to fit a page.
- Reformat values inside the templates such as including added spaces, dots or commas.
- Locate more than one table side-by-side on a given page of Annex I.



Banc Ceannais na hÉireann Central Bank of Ireland



Banc Ceannais na hÉireann Central Bank of Ireland

Eurosystem

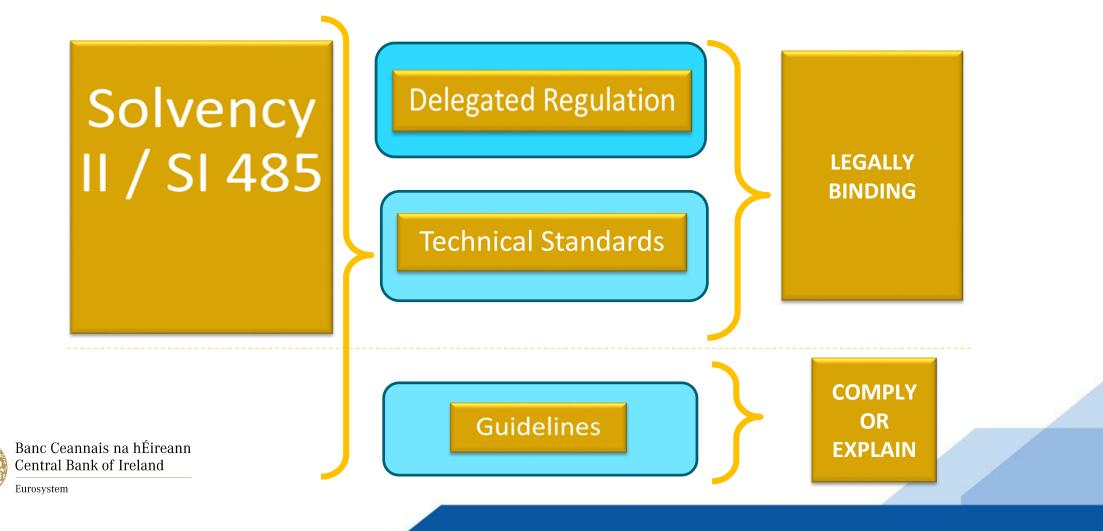


## **Reporting: Overview & Future Changes**

Susan Coyle – Insurance policy



## Solvency II – Legislative Framework – Pillar III reporting



## Level 1 Reporting – Legislative Basis; Reg. 34 (1)

S.I. 485 Regulation 34 "Information to be provided for supervisory purposes":

34 (1) An insurance undertaking or reinsurance undertaking shall provide to the Bank information which is necessary for the purposes of supervision in accordance with these Regulations, taking into account the objectives of supervision laid down in Regulations 27 and 28



# Reporting – Legislative Basis; Central Bank (Supervision and Enforcement) Act 2013; Section 22.

The Bank's power to gather information :

The Bank may require specific information & specific records

The Bank may require the preparation of forecasts, plans, accounts or other documents;

The Bank may require information to be certified or attested including a statutory declaration;

Section 22 does not limit any other power of the Bank to require information.



## **Reporting Requirements**

- Supervisory QRTs
- Solvency and Financial Condition
  - Report (SFCR)
- Regular Supervisory Report (RSR)
- ORSA (Own Risk and Solvency
  - **Assessment) Report**
- Financial Stability QRTs
- Pre-defined events



Banc Ceannais na hÉireann Central Bank of Ireland <sup>Eurosystem</sup> Director's Report & Financial Statements
ECB Add-Ons
National Specific Templates (NSTs)
Actuarial Opinion on Technical Provisions
Directors' Certification

**CBI** Reporting Obligations

**CBI** Obligations re Supervisory Transparency and Accountability

- Aggregate Statistical Data published annually

### **CBI** Reporting Obligations to EIOPA

- Add-ons and exemptions
- Submission of QRT data



## Solvency II Level 2: Technical Standards

- Solvency II Implementing Regulations laying down Implementing Technical Standards (ITS)
- Adopted during 2015 and 2016
- Amendments submitted to EC July 2017; applicable end 2017
- Further amendments submitted to EC July 2018; likely to be applicable end 2018
- Conditions of application of the Directive and Delegated Regulations



## Solvency II Level 3: EIOPA Guidelines

- EIOPA is the ESA which has responsibility for the development of Guidelines
- EIOPA have published 29 sets of Solvency II guidelines to date
  Further guidance on specific areas of regulation for NSAs
  Comply or Explain



## Role of the European Insurance and Occupational Pensions Authority (EIOPA)

Part of the European System of Financial Supervision (ESFS)
 EIOPA is an independent EU Authority which works to ensure effective and consistent prudential regulation and supervision across the European insurance and pensions sectors.



**Responsibilities of EIOPA** 

- EIOPA's core responsibilities
  - support the stability of the financial system
  - Itransparency of markets and financial products
  - the protection of policyholders, pension scheme members and beneficiaries
  - promote coordinated European supervision

### CBI representatives are active on the majority of EIOPA working groups



## EIOPA Q&A PROCESS

Financial institutions, supervisors and stakeholders can use the Q&A process to submit questions on:

- Solvency II Directive 2009/138/EC
- Delegated Regulation (EU) 2015/35
- Commission Implementing Regulation (EU) 2015/2450
- EIOPA Guidelines
- All NSAs participate in drafting and approval of answers in advance of publishing
- Q&As not binding, however application will be challenged by EIOPA and NSAs
- Answers provided within 2-4 months and available on EIOPA website
- Q&A tool on EIOPA website



## Future Changes to Reporting – 2020 Review

- European Commission Call for Advice expected late 2018 / early 2019
- EIOPA to hold a meeting with stakeholders on 16 November 2018
- Areas for discussion:
  - SFCR, QRTs & Proportionality
- Public consultation will follow proposed response to the Commission.



### Resources

### EIOPA Guidelines:

https://eiopa.europa.eu/regulation-supervision/guidelines

Summaries of EU Legislation:

http://eur-lex.europa.eu/browse/summaries.html

Solvency II Implementing and Delegated Acts:

https://ec.europa.eu/info/law/risk-management-and-supervision-insurance-companies-solvency-ii-directive-2009-138-ec/amending-and-

supplementary-acts/implementing-and-delegated-acts\_en

Implementing Technical Standards

https://eiopa.europa.eu/regulation-supervision/insurance/reporting-format/supervisory-reporting-and-public-disclosure-requirements

### **CBI Reporting Requirements:**

https://www.centralbank.ie/regulation/industry-market-sectors/insurance-reinsurance/solvency-ii/reporting-requirements

Insurance Legislation:

https://www.centralbank.ie/regulation/industry-market-sectors/insurance-reinsurance/solvency-ii/legislation

Codes: <u>https://centralbank.ie/regulation/how-we-regulate/codes</u>



## Resources cont'd.

Draft Amendments and Corrections to the ITS <u>https://eiopa.europa.eu/publications/submissions-to-the-ec</u>

#### Insurance Statistics page on the CBI website

https://www.centralbank.ie/statistics/statistical-reporting-requirements/insurance-corporations

#### Aggregate Statistical Data

<u>https://www.centralbank.ie/docs/default-source/Regulation/industry-market-sectors/insurance-reinsurance/solvency-ii/supervisory-disclosures/aggregate-statistical-data.pdf?sfvrsn=2</u>

#### **ECB Guideline**

http://eur-lex.europa.eu/legal-content/EN/TXT/?uri=uriserv:OJ.L\_.2016.086.01.0042.01.ENG&toc=OJ:L:2016:086:TOC

#### ECB Regulation

http://www.ecb.europa.eu/ecb/legal/date/2014/html/index.en.html?skey=ECB/2014/50



Banc Ceannais na hÉireann Central Bank of Ireland

## Questions





### Queries

- Step One: Refer to the Implementing Technical Standards, and the Logs therein, which describe the information required to populate each template cell
- Step Two: Refer to the EIOPA Guidelines, EIOPA Q&A, published information and Central Bank Guidelines
- Step Three: Email to: InsuranceRegulatoryReportingQueries@centralbank.ie

