

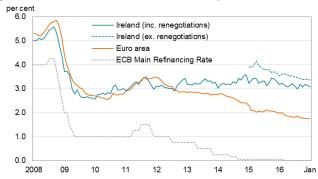
Retail Interest Rates - January 2017

Key Developments in Loans

- The weighted average interest rate on new mortgage agreements (excluding renegotiations) stood at 3.36 per cent in January (Chart 1). This represents a decline of 25 basis points over the past twelve months.
 The equivalent euro area rate was 1.75 per cent.
- The volume of new mortgage agreements (excluding renegotiations) amounted to €390 million in January 2017, bringing new agreements to €5.1 billion over the past twelve months. In comparison, the volume of new mortgage agreements (excluding renegotiations) amounted to €4.4 billion, in the twelve months to January 2016.
- New variable rate mortgages accounted for two-thirds of all new agreements in Ireland over the past year.
 The equivalent euro area share of variable rate mortgages is less than one quarter.
- Supplementary quarterly data¹ show that the most pronounced fall in PDH mortgage rates was observed for standard variable rate mortgages, which fell by 35 basis points to 3.40 per cent over the year to Q4 2016 (Chart 2). Fixed rate PDH mortgage rates also declined, with rates fixed for 1-3 years falling by 39 basis points over the same period.
- The share of fixed rate PDH mortgages in new mortgage draw-downs declined over 2016, but remains at 40 per cent of all new PDH mortgages.

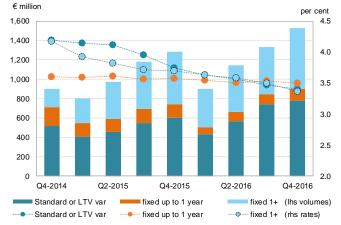
 1 Quarterly data provide further breakdown by mortgage product and property type.

Chart 1: Interest rates on new floating rate loan agreements to households for house purchase



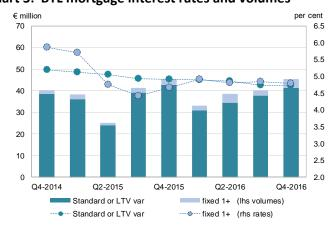
Source: Retail Interest Rates Table B.2.1 and SDW

Chart 2: PDH mortgage interest rates and volumes²



Source: Retail Interest Rates Table B.3.1

Chart 3: BTL mortgage interest rates and volumes



Source: Retail Interest Rates Table B.3.1

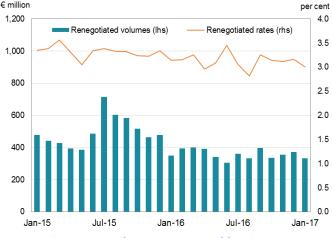
² Refers to the volume of new business mortgages drawn down over the respective quarter. See Note 1.

- New variable BTL mortgage rates declined by 20 basis points over the year to Q4 2016 (Chart 3), to stand at 4.71 per cent. Fixed rate BTL mortgages, however, rose over the period, increasing by 11 basis points to 4.78 per cent. The majority of BTL lending is at variable rates, accounting for 90 per cent of new draw-downs in Q4 2016.
- Renegotiated mortgages totalled €312 million in January (Chart 4), with variable rate products accounting for the majority of renegotiations. The weighted average interest rate for renegotiated mortgages was 3.01 per cent in January.

Key Developments in Deposits

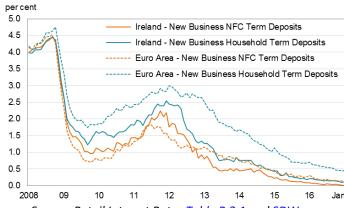
- Interest rates on new household term deposits remained subdued in January, at 0.11 per cent (Chart 5). This represented an 11 basis points decline over the last twelve months. While equivalent euro area rates had a slightly larger decline of 18 basis points over the same period, they remain higher at 0.44 per cent.
- New business NFC term deposits fell by 6 basis points over the last twelve months to stand at 0.01 per cent in January. Corresponding NFC term deposits for the euro area fell by 13 basis points over the same period, but recorded a slightly higher rate of 0.14 per cent during the same month (Chart 5).
- The loan to deposit spread stood at 369 basis points in January (Chart 6)³, relatively unchanged from recent months.

Chart 4: Renegotiated loans for house purchase



Source: Retail Interest Rates <u>Table B.2.2</u>

Chart 5: Interest rates on household & NFC term deposits



Source: Retail Interest Rates <u>Table B.2.1</u> and <u>SDW</u>

Chart 6: Loan-to-Deposit spread



³ The loan to deposit spread is the difference between new business term deposits and the weighted average rate on new business loans to households for either house purchase or consumer purposes, with a floating or up to one year initial fixation rate.

For queries contact: Central Bank, Press Office at media@centralbank.ie or (01) 224 6299

Note 1:

Interest rates and new business volumes are collected from credit institutions with a significant level of lending or deposit business with households or non-financial corporations (NFCs). The sample is monitored to ensure compliance with ECB Regulation.

Monthly Retail Interest Rate Statistics in Tables B.1.1 to B.2.2 cover all <u>euro-denominated</u> lending to, and deposits from, households and NFCs in the <u>euro area</u>. New business is defined as any new agreement during the month between the customer and the credit institution. This agreement covers all financial contracts that specify the interest rate for the first time, including any renegotiation of existing business (excluding automatic renewals). These statistics are compiled under ECB Regulation and are comparable across the euro area.

Quarterly Retail Interest Rate Statistics in Table B.3.1 cover all <u>euro and non-euro denominated</u> mortgage lending in the Republic of <u>Ireland only</u>. New business refers to new mortgage lending drawdowns during the quarter, broken down by type of interest rate (i.e. fixed, tracker and SVR). These statistics are not compiled under ECB MFI interest rate Regulation.

Note 2:

There are a number of factors that can lead to differences between *Retail Interest Rate* statistics and interest rates advertised by resident credit institutions. These include renegotiated loans, the inclusion of home improvement loans, and the underlying statistical compilation methodology.

Note 3:

In January 2015, a number of enhancements to the calculation of the national weighted average interest rates and national total business volumes were introduced under ECB Guideline (ECB/2014/15). As a result of these enhancements, data have been recalculated for previous reference periods in order to ensure a consistent compilation of data across time.

Recent data are often provisional and may be subject to revision.

For further detail please see the <u>Retail Interest Rates</u> webpage for:

- An extensive set of *Retail Interest Rate Tables*;
- Retail Interest Rate Statistics Explanatory Note;
- Previous Interest Rate Statistical Releases can be found here.